TRIDONIC

basicDIM Wireless Sensor 5DP 38rc US

Casambi Ready wireless sensor

Product description

- Component of the basicDIM Wireless system (Casambi ready)
- Ambient light dependent control and presence detection
- Wireless controllable with an Android / iOS smart device
- Power supply via mains
- Mounting variants for suspended ceilings and solid ceilings available
- Passive Infrared sensor technology
- Shutters included to optimize sensor detection area
- 5-year guarantee



Standards, page 4



TRIDONIC

Casambi Ready

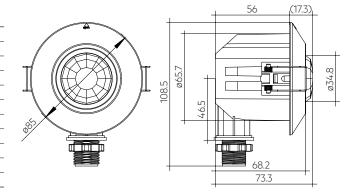


basicDIM Wireless Sensor 5DP 38rc US

Casambi Ready wireless sensor

Technical data

Rated supply voltage	120 – 277 V
Mains frequency	50 / 60 Hz
Mounting height	max. 4 m
Detection range, mounted at height of 3 m	ø8 m
Detection angle	53°
Light measurement at sensor head	1 – 2,000 lx (± 20 %)
Radio transceiver operating frequencies	2.4 - 2.483 GHz
Max. output power radio transceiver	+4 dBm
Operating temperature	0 +50 °C
Storage temperature	-40 +85 °C
Type of protection	IP20



Ordering data

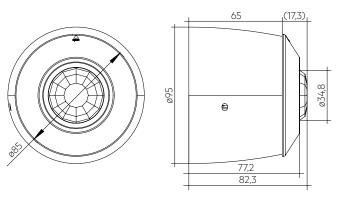
Туре	Article	Dimensions	Packaging,	Weight per	
	number	$L \times W \times H$	carton	pc.	
basicDIM W	/ireless Sensor 5DP 38rc US	28002800	85.0 x 108.5 x 73.3 mm	24 pc(s).	0.105 kg

Sensor housing bDW rs

Product description

- Housing accessory for installations with solid ceiling
- Quick and easy installation
- Optimized mechanical concept to fix the basicDIM Wireless sensor with the accessory housing (patent pending)
- Release of the sensor from the housing can easily be done with a screwdriver or pen





Ordering data

Туре	Article number	Packaging, carton	Weight per pc.
Sensor housing bDW rs	28002802	18 pc(s).	0.055 kg

1. Standards

EN 60669-1,EN60669-2-1

EN 55015

EN 61547

EN 61000-3-2

EN 61000-3-3

EN 300 328

EN 301 489-1

EN 301 489-17

EN 62479

EN 62493

AS/NZS 4268

FCC complied: FCC/VOC: Part 15 C, FCC-ID: 2AMXZ-0004

UL Standard: UL773A

This device complies with Part 15 of the FCC Rules. Operation is subject to the following two conditions:

(1) this device may not cause harmful interference, and

(2) this device must accept any interference received, including interference that may cause undesired operation.

Product not designed for European Economic Area.

1.1 Glow wire test

according to EN 61347-2-11 with increased temperature of 750 °C passed.

2. Common

2.1 Description

The basicDIM Wireless Sensor 5DP 38rc is the ideal addition to the basicDIM Wireless series of products as it offers daylight-dependent lighting control and presence detection.

It has been designed for the following principal applications:

- Individual offices
- Open-plan offices
- Training / presentation rooms
- Corridors, passageways and garages

The basicDIM Wireless Sensor 5DP 38rc supports presence detection and daylight control and is designed that it can be used together with basicDIM Wireless components (e.g. basicDIM Wireless Module).

basicDIM Wireless devices are controlled and configured wirelessly by a smartphone or tablet with 4remote BT-App. Devices form automatically a secure wireless mesh network so that a large number of fixtures can be controlled from any point. No external gateway module is needed.

The settings and modes can be configured using the 4remote BT-App available in the App Store and Google Play Store. Made configurations are automatically stored in the Tridonic cloud service. This way the same settings are available for everyone who is connected to the network. For further information please refer to the 4remote BT-App – Product documentation on:

www.tridonic.com.

A maximum of 127 devices can be operated on one basicDIM Wireless network.

3. Thermal details and life-time

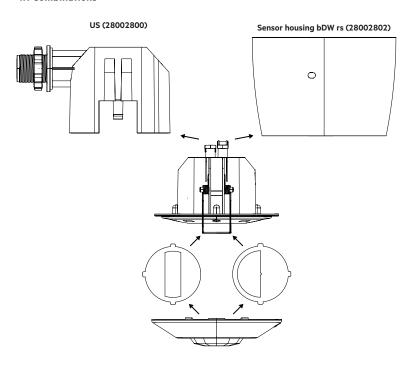
3.1 Expected life-time

Expected life-time Type ta 50 °C basicDIM Wireless Sensor 5DP 38rc Life-time 100,000 h

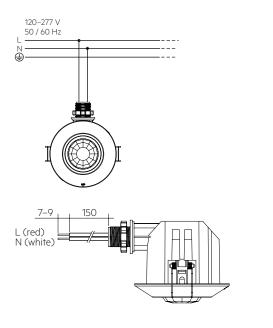
The device is designed for a life-time stated above under reference conditions and with a failure probability of less than 10 %.

4. Installation / wiring

4.1 Combinations



4.2 Wiring diagram

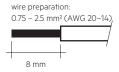


4.3 Wiring type and cross section

The wiring can be in stranded wires with ferrules or solid with a cross section of $0.75 - 2.5 \text{ mm}^2$ (20–14 AWG).

Strip 8 mm of insulation from the cables to ensure perfect operation of the push-wire terminals.

Use one wire for each terminal connector only.



4.4 Placement



The range of the communication signal is depending on the environment e.g. luminaire, construction of the building, furnitures or humans and needs to be tested and approved in the installation.



To ensure a good radio connection, do not cover the basic DIM Wireless completely with metal!

4.5 Installation note

Max. torque at the clamping screw: 0.4 Nm / M3.



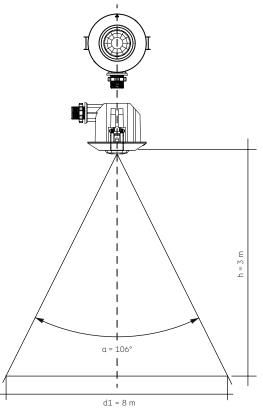
When you use the RS housing push back the springs of the sensor. Insert the sensor into the RS housing and turn him clockwise until you hear it snap.


To uninstall him, push a flat head screw driver (size 1) into the hole of the side of the RS housing to unlock the spring and turn him counterclockwise. You can then remove the sensor from the RS housing.

ATTENTION: The retaining springs can spring back when the sensor is removed, which can lead to injuries. So be careful when handling the sensor.

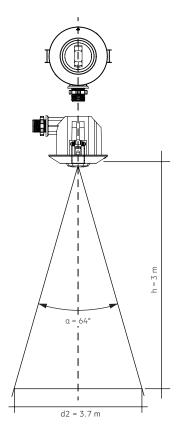
5. Sensor functions


5.1 Presence / motion detection

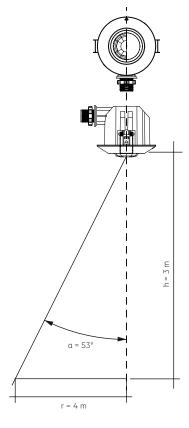


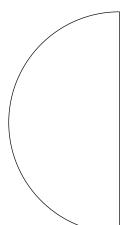


h	d1	d2	r
2.0 m	5.3 m	2.5 m	2.7 m
2.5 m	6.6 m	3.1 m	3.3 m
3.0 m	8.0 m	3.7 m	4.0 m
3.5 m	9.3 m	4.4 m	4.6 m
4.0 m	10.6 m	5.0 m	5.3 m



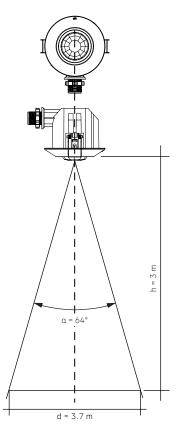






Casambi Ready

5.2 Light level recognition area



h	d
2.0 m	2.5 m
2.5 m	3.1 m
3.0 m	3.7 m
3.5 m	4.4 m
4.0 m	5.0 m

6. Miscellaneous

6.1 Disposal of equipment



Return old devices in accordance with the WEEE directive to suitable recycling facilities.

6.2 Conditions of use and storage

Environmental conditions: 5% up to max. 95%,

not condensed

Storage temperature: -40 °C up to max. +80 °C

The devices have to be acclimatised to the specified temperature range (ta) before they can be operated.

6.3 Additional information

The Bluetooth® word mark and logos are registered trademarks owned by the Bluetooth SIG, Inc. and any use of such marks by Zumtobel Group AG is under license.

 $\label{thm:condition} \mbox{Tridonic GmbH \& Co. KG is a subsidiary of Zumtobel Group AG.}$

Additional technical information at $\underline{www.tridonic.com} \rightarrow \text{Technical Data}$

Guarantee conditions at $\underline{www.tridonic.com} \rightarrow Services$

Life-time declarations are informative and represent no warranty claim. No warranty if device was opened.